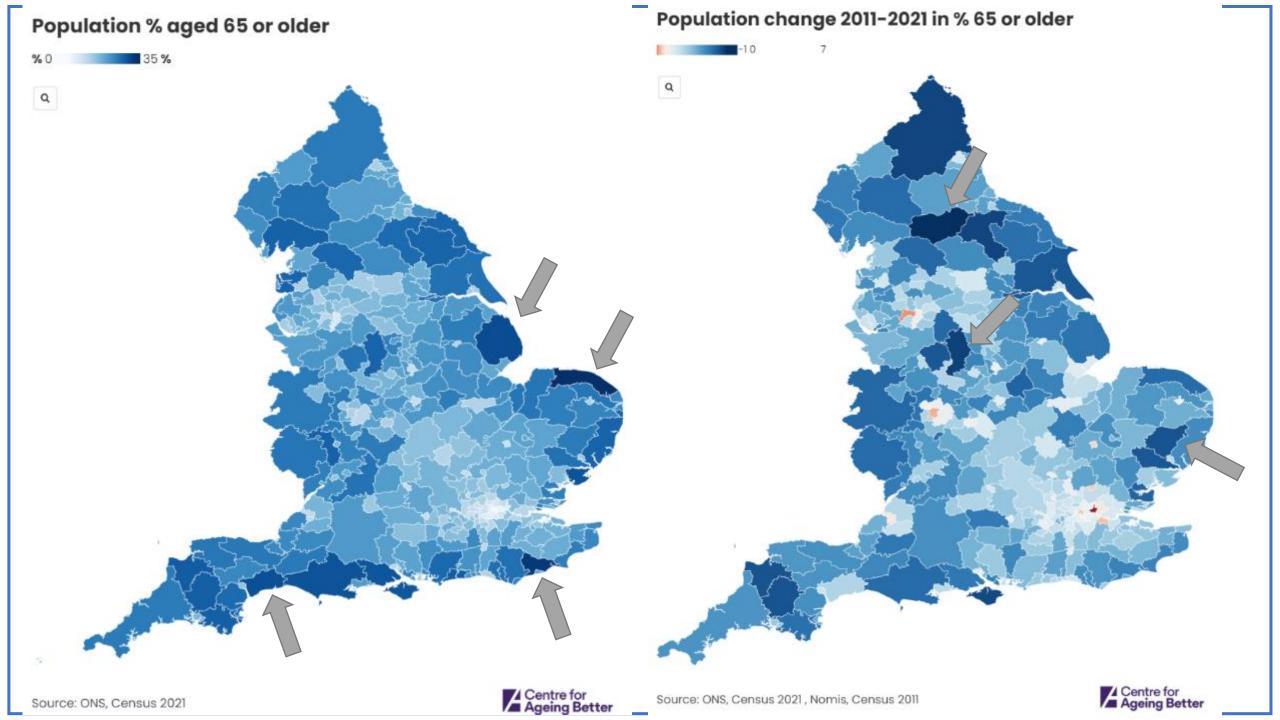


A picture of inequality and deteriorating health: data from Census 2021

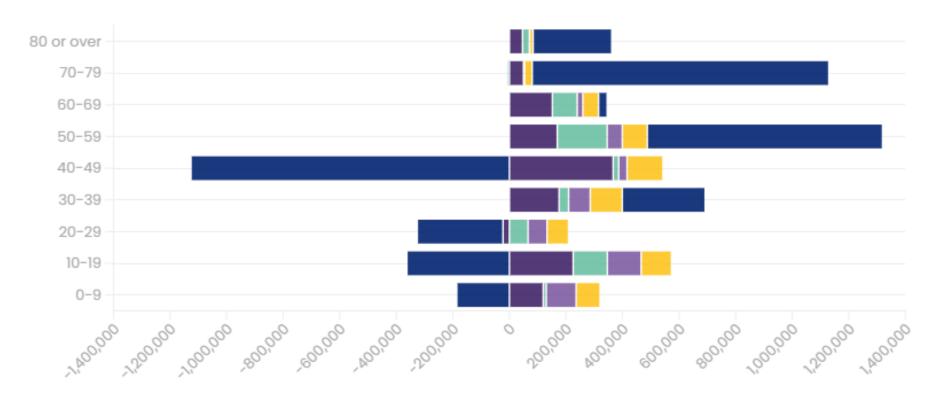
Dr. Aideen Young Senior Evidence Manager





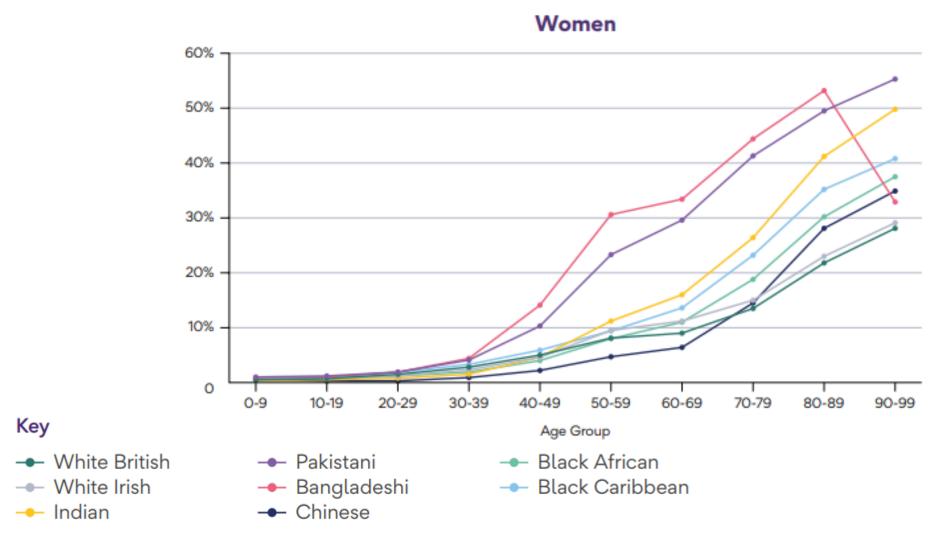
Change in population by age group and ethnicity between the 2011 and 2021 census, England

- Asian, Asian British or Asian Welsh 📗 Black, Black British, Black Welsh, Caribbean or African:
- Mixed or Multiple ethnic groups Other ethnic group White



Source: Office for National Statistics (2023). Census 2021: Ethnic group by age and sex in England and Wales, Office for National Statistics (2013) Census 2011: Ethnic group by age and sex

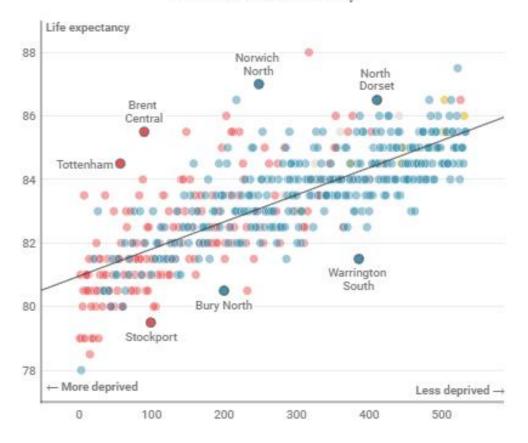
Ethnic health inequalities get magnified with age



Source: 2011 Census, own calculations. Poor self-rated health aggregates 'bad' and 'very bad' health.

How the other half live

The correlation between life expectancy and deprivation* by Westminster constituency



*According to the government's indices of deprivation where a higher score represents a less deprived area and a lower score represents greater deprivation

Chart: The Times and The Sunday Times - Source: Health Equals, House of Commons

FAITH

Britain slips to 29th in global life expectancy rankings



Life expectancy in the UK has fallen in recent years, and experts blame health inequalities ALAMY

Centre for Ageing Better: Our vision and outcomes

Our outcomes

Good health

more people on course to experience good health in later life

Equity and respect

more people treated fairly and with respect as they grow older

Financial security

more people on course to experience financial security in later life

Our vision

A society in which everyone can live a good later life

Learning and Evaluation Partner

Centre for Public Impact: Andy Brogan and Ruth Ball

Funded by Centre for Ageing Better

Commissioned from January 2022 to March 2023



- Support the LLB CoP to capture, reflect and act upon learning to help them improve, demonstrate progress and maximise their impact.
- Synthesise and further develop the insights captured from objective one to generate actionable, transferrable and accessible insights to influence policy and practice nationally and locally.